## **450 Series II**

ARTICULATING **BOOM LIFTS** 

## **Features**

**Articulating Jib** 

(450AJ only) 4 ft 1 in. (1.24 m)

**Platform** 

**Motion Alarm** 

30 x 72 in. (0.76 x 1.83 m)

Side Entry **Inward Swinging Self-Closing Gate** 180 Degree Hydraulic Platform Rotator Platform Console Machine Status Light Panel\* 110V-AC Receptacle in the Platform 5 Degree Tilt Alarm/Indicator Light **Rim Protector Lug Tread Tires Swing Out Engine Module Gull-wing Turntable Hoods** 12V-DC Auxiliary Power Hourmeter **Hydrostatic Drive Proportional Controls** Control ADE® System Lifting/Tie Down Lugs Horn **Oscillating Axle Cast Aluminum Control Box Operator Tool Tray** 

\* Provides indicator lights at platform control console for system distress, low fuel, 5 degree tilt light, and foot switch status

## Accessories & Options

30 x 60 in. (0.76 x 1.52 m) Platform Mesh to Top Rail—Bolt-on Aluminum 1/2 in. Air Line to Platform **Soft Touch System** 12 x 16.5 Lug Tread Tires Foam-Filled Tires **Non-Marking Tires Exhaust Purifier Muffler (Deutz)** 2500W Generator Flashing Amber Beacon 43.5 lb (19.73 kg) Propane Tank Cold Weather Kit1 Hostile Environment Kit<sup>2</sup> Arctic Package<sup>3</sup> Semi-Trak **Light Package Platform Worklights** 

### Accessories

SkyPower® Package—Includes 7500W generator, power cable to platform, and 1/2 in. air line to platform.

**SkyWelder® Package** — Includes SkyPower® Package, 280-Amp Miller® welder in the platform, leads, clamp and stinger.

SkyCutter® Package — Includes SkyPower® and Miller Plasma Cutter mounted in platform.

- 1. Includes battery blanket, hydraulic tank heater, block heater (Ford and CAT), glow plugs (Deutz and CAT)
- Includes boom wipers, cylinder bellows and console cover.
- 3. Includes arctic hydraulic hoses (drive and steer only) and main boom cable, arctic hydraulic oil, extreme cold engine oil, anti-freeze (CAT only), fuel conditioner, engine block heater, battery blanket, glow plugs, hydraulic tank heater, and oversized footswitch

Note: Some options may increase lead time, and some option combinations may not be available



## **Increased Productivity**

- Larger work envelope on jib and non-jib models
- Standard articulating jib on the 450AJ increases access in confined spaces
- Improved rough terrain capabilities with 45% gradeability
- Industry leading duty cycles

#### **Enhanced Control**

- Exclusive Control ADE® (Advanced Design Electronics) system for better performance with improved serviceability
- Common control system to other JLG combustion-powered boom lifts for reduced training
- Provides better fuel efficiency to lower costs and increase uptime

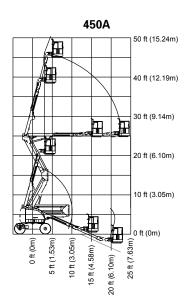
## **Improved Maintainability**

- Enhanced electrical and hydraulic systems minimize wiring and hoses, reducing wear and maintenance
- Control ADE system minimizes the number of wires and connections

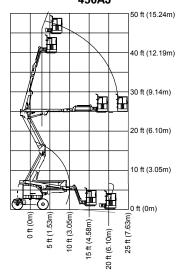
## **450 Series II**

ARTICULATING BOOM LIFTS

## **Specifications**



## 450AJ



#### Reach

Platform Height 45 ft (13.72 m)
Horizontal Outreach 24 ft 6 in. (7.47 m)
Up and Over Height 25 ft 2 in. (7.67 m)
Swing 360 Degrees Non-Continuous
Platform Capacity

Unrestricted 500 lb (227 kg)
Platform Rotator
Jib (450AJ Only) 4 ft 1 in. (1.24 m)
Range of Articulation 145 Degrees (+78, -67)

#### **Dimensions**

A. Platform Size	30 x 72 in. (0.76 x 1.83 m)
B. Overall Width	6 ft 10 in. (2.08 m)
C. Tailswing (working	condition) Zero
D. Stowed Height	7 ft 5 in. (2.26 m)
E. Stowed Length	21 ft 5 in. (6.53 m)
F. Wheelbase	6 ft 6 in. (1.98 m)
G. Ground Clearance	14 in. (36 cm)
Weight	
450A	14 500 lb (6 577 kg)

450AJ 16,500 lb (7,484 kg) Max. Ground Bearing Pressure 450A 35 psi (2.46 kg/cm²)

## Chassis

450AJ

Drive Speed 2WD 3.5 mph (5.6 kmph)
Drive Speed 4WD 4.5 mph (7.2 kmph)
Gradeability 2WD 30%
Gradeability 4WD 45%
Tires 33/1550 x 16.5 Superwide
Axle Oscillation 8 in. (20.3 cm)
Turning Radius (Inside/Outside)

5 ft 8 in./14 ft (1.73 m/4.27 m)

36 psi (2.53 kg/cm<sup>2</sup>)

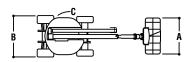
#### **Power Source**

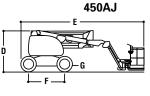
Dual Fuel Engine
GM Vortec 3000 MPFI 82 hp (61 kW)
Diesel Engine
Deutz F3M1011 47 hp (35 kW)

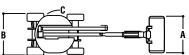
Diesel Engine
Caterpillar C2.2
50 hp (37.2 kW)
Fuel Tank Capacity
16.5 gal. (62.5 L)

Hydraulic Reservoir 30 gal. (113.6 L) Auxiliary Power 12V DC

# 450A F







## The JLG "2 & 5" Warranty

JLG Industries, Inc. backs our 450 Series II boom lifts with our exclusive "2 & 5" Warranty. We provide coverage for two (2) full years, and cover all specified major structural components for five (5) years. These machines meet or exceed applicable OSHA Regulations in 29 CFR 1910.67, 29 CFR 1926.453, ANSI A92.5-2006 and CSA standard B354.4-02 as originally manufactured for intended applications. We reserve the right to make price, specification, and/or equipment changes without prior notification.



## JLG Industries, Inc.

1 JLG Drive McConnellsburg, PA 17233-9533 Telephone 717-485-5161 Toll-free in US 877-JLG-LIFT Fax 717-485-6417

www.jlg.com

An Oshkosh Corporation Company

Form No.: SS-450A-0107-10M Part No.: 3131117 R010906

Printed in USA